

## Solid State Devices, Inc.

14701 Firestone Blvd \* La Mirada, Ca 90638 Phone: (562) 404-4474 \* Fax: (562) 404-1773 ssdi@ssdi-power.com \* www.ssdi-power.com

### **DESIGNER'S DATA SHEET**

# Part Number / Ordering Information SPD56\_\_\_\_\_\_\_ L Screening<sup>2/</sup> = None TX = TX Level TXV = TXV Level TXV = TXV Level Package = Axial Leaded SMS = Surface Mount Square Tab L Voltage 24 = 200 V 25 = 400 V 26 = 600 V 27 = 800 V 28 = 1000 V

# SPD5624 - SPD5628 and SPD5624SMS - SPD5628SMS

3 AMP
200-1000 Volts
5 μsec
STANDARD RECOVERY RECTIFIER

### Features:

- Fast Recovery: 5 μsec Max.
- PIV to 1000 Volts
- Low Reverse Leakage Current
- Hermetically Sealed
- Single Chip Construction
- High Surge Rating
- Low Thermal Resistance
- Available in Axial Leaded and Surface Mount Versions
- Available in Fast, Ultra Fast, and Hyper Fast Versions Contact Factory
- Replacement for 1N5624-1N5628 and 1N5624US-1N5628US

Maximum Ratings		Symbol	Value	Units
Peak Repetitive Reverse and DC Blocking Voltage	SPD5624 & SPD5624SMS SPD5625& SPD5625SMS SPD5626 & SPD5626SMS SPD5627 & SPD5627SMS SPD5628 & SPD5628SMS	$egin{array}{c} egin{array}{c} egin{array}$	200 400 600 800 1000	Volts
<b>Average Rectified Forward Current</b> (Resistive Load, 60 Hz Sine Wave, T <sub>A</sub> = 25°C)		Io	3	Amps
Repetitive Peak Surge Current (8.3 ms Pulse, Half Sine Wave Superimposed on Io, Allow Junction to Reach Equilibrium Between Pulses, $T_A = 25^{\circ}\text{C}$ )		$I_{FSM}$	125	Amps
Operating & Storage Temperature		Top & Tstg	-65 to +175	°C
Maximum Thermal Resistance Junction to Leads, L = 3/8 "		$\mathbf{R}_{ heta\mathrm{JL}}$	25	°C/W

Notes:

1/ For Ordering Information, Price, Operating Curves, and Availability – Contact Factory.
 2/ Screening Based on MIL-PRF-19500. Screening Flows Available on Request.

**Axial Leaded** 

SMS (Square)



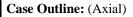


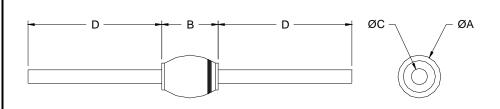
### Solid State Devices, Inc.

14701 Firestone Blvd \* La Mirada, Ca 90638 Phone: (562) 404-4474 \* Fax: (562) 404-1773 ssdi@ssdi-power.com \* www.ssdi-power.com

# SPD5624 - SPD5628 and SPD5624SMS - SPD5628SMS

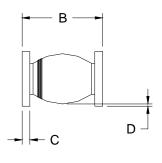
Electrical Characteristics	Symbol	Max	Units
Instantaneous Forward Voltage Drop (I <sub>F</sub> = 3 Adc, T <sub>A</sub> = 25°C, 300 µs pulse)	$\mathbf{V_F}$	1.0	Vdc
<b>Instantaneous Forward Voltage Drop</b> (I <sub>F</sub> = 3 Adc, T <sub>A</sub> = -55°C, 300 μs pulse)	$\mathbf{V_F}$	1.2	Vdc
Reverse Leakage Current (Rated $V_R$ , $T_A = 25$ °C, 300 $\mu$ s pulse minimum)	$I_R$	2	μА
Reverse Leakage Current (Rated $V_R$ , $T_A = 100^{\circ}$ C, 300 µs pulse minimum)	$I_R$	200	μА
<b>Junction Capacitance</b> (V <sub>R</sub> = 10 Vdc, T <sub>A</sub> = 25°C, f = 1MHz)	$C_{J}$	40	pF
Reverse Recovery Time $(I_F = 500 \text{ mA}, I_R = 1A, I_{RR} = 0.25A, T_A = 25^{\circ}C)$	t <sub>rr</sub>	5	μsec

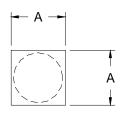




DIMENSIONS				
DIM	MIN	MAX		
A		.200"		
В		.230"		
C	.047"	.053"		
D	1.00"			

### Case Outline: (SMS)





DIMENSIONS				
DIM	MIN	MAX		
A	.172"	.180"		
В	.180"	.280"		
C	.022"	.028"		
D	.002"			